Compact, lightweight multi-port valves for pressures up to 6,000 psig (414 barg) or 10,000 psig (690 barg).

# **General Application**

M5 valves allow for versatile vertical or horizontal installation positioning of gauges or pressure switches without requiring additional penetration of the main piping. The M51 is a metal seat version for high-pressure applications.

### **TECHNICAL DATA**

#### Materials

CS, 316 SS, Monel®

### Seats:

Metal and soft

### **Connections:**

½" to ¾" NPT; welded also available

### Pressure (max):

M5: 6,000 psig (414 barg) M51: 10,000 psig (690 barg)

### Temperature (max):

M5: -313°F to 1000°F (-192°C to 538°C) M51: -70°F to 500°F (-57°C to 260°C)

 $\textit{Monel} \\ \texttt{@} \textit{ is a registered trademark of Special Metals Corporation}.$ 



### **Features**

- Cost savings through minimized components and process penetrations for multiple instrument installations with reduced possible leak points.
- Compact design minimizes space requirements; low weight improves connection strength and reduces gauge whip.
- Long body option allows up to 4" (102 mm) pipe insulation.
- Replaceable soft seat and can operate in dirty service with repetitive bubble-tight shutoff.
- Repairable integral metal seat can be resurfaced without removing the valve from the line.
- Ball end stem eliminates seat galling, provides buble-tight shutoff and long life. Hardened, non-rotating ball ensures perfect alignment closure.
- Packing below threads prevents lubricant washout, thread corrosion, process contamination and eliminates stem galling.
- Easily adjustable packing decreases replacement down time and increases valve life.
- Safety back seating prevents stem blowout or accidental removal and provides a metal-to-metal secondary stem seal while in the fully open position.
- ENC plated 316 SS stem prevents galling or freezing of stem threads.
- Rolled stem, bonnet and male NPT threads provide additional strength.
- Mirror stem finish in the packing area enables smooth operation and extends packing life.
- Metal-to-metal body-to-bonnet seal in constant compression prevents bonnet thread corrosion, eliminates possible tensile breakage and gives a reliable bonnet to body seal point.



# **Anderson Greenwood Instrumentation Multi-Port Gauge Valves**

### **Product Overview**

The standard configuration has a male or female inlet and three ½" FNPT outlet ports. All valves with male inlet connections are available threaded or prepared for welding (socket weld or butt weld) and with either standard or extended length inlet.

# **Bonnet Assembly Options**

The M5 offers the option of an integral metal seat or a roddable soft seated design with replaceable seats, providing easy cleanout.

The M51 is only available with an integral metal seated bonnet assembly for 10,000 psig (690 barg) service.

All stem threads are rolled and lubricated to prevent galling and reduce operating torque. The stem seal is PTFE (M51 only available in PTFE) or Graphite packed which is adjustable in service. All bonnets are assembled with a bonnet locking pin to prevent accidental removal while in service and a protective dust cap is fitted to contain stem lubricant and prevent the influx of contaminants. The M5 gauge valve is available with a Graphite bonnet for high temperature applications.

# **Optional Soft-Seated Bonnet Assembly**

The soft-seated bonnet assembly has a one-piece rotating stem and plug. In addition to the adjustable PTFE packing gland, the bonnet is available with a FKM O-ring with PTFE back-up ring.

### **Metal-Seated Bonnet Assembly**

The metal-seated bonnet assembly has a rotating stem with free swivel ball-type seat for long service life. The specially hardened ball seat is ideal for both gas and liquid service.

The high pressure M51 bonnet assembly uses a strengthened stem and bonnet which is fitted with a larger size T-bar handle.

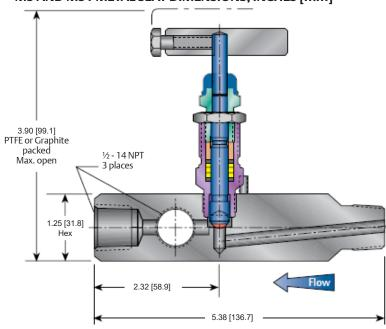
The M5's high-temperature bonnet assembly utilizes a similarly designed stem and bonnet, incorporating adjustable graphite and back-up pressure rings to ensure a leak-free stem seal.

### Bonnet Lock (BL)

The Anderson Greenwood bonnet lock prevents accidental loosening of the bonnet-to-body seal. A high-strength, short bonnet pin aligns a hex collar over the bonnet.

Tests indicate the minimum torque required to break the collar loose is greater than the torque required to twist off the handle.

# M5 AND M51 METAL SEAT DIMENSIONS, INCHES [mm]



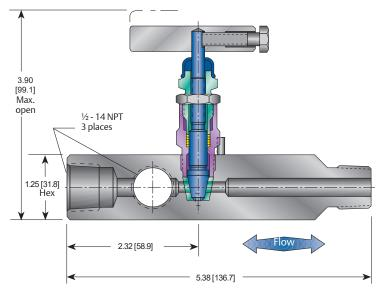
#### **NOTES**

- 1. M5 metal seat only.
- 2. Approximate valve weight: Standard 2.5 lb [1.1 kg]. Long 3.0 lb [1.4 kg].

Orifice size: 0.187 inch [4.8 mm] diameter. Valve Cv 0.523 maximum. Long body length 7.25 inch [184.2 mm] for 4 inch [102.0 mm] insulation.

3. For Hastelloy® and SG3 call factory for dimensions and weights.

# M5 SOFT SEAT DIMENSIONS, INCHES [mm]



### **NOTES**

- 1. Approximate valve weight: Standard 2.5 lb [1.1 kg].
  - Orifice size: 0.187 inch [4.8 mm] diameter. Valve Cv 0.83 maximum.
- 2. For Hastelloy® and SG3 call factory for dimensions and weights.



### **Standard Materials**

M5 Metal seat											
Valve	Body	Bonnet	Stem	Ball	Packing						
CS <sup>[1]</sup>	A105 CS	A479 316SS	A276 316SS	17-4 PH	Graphite, Low emission graphite						
CS <sup>[1]</sup>	A105 CS	A108 CS	A276 316SS	17-4 PH	PTFE						
316 SS	A479 316 SS	A479 316 SS	A276 316 SS	316 SS	Graphite, Low emission graphite						
316 SS	A479 316 SS	A479 316 SS	A276 316 SS	316 SS	PTFE						
Monel®	Monel® R405	Monel® R405	Monel® 400	Monel® K500	PTFE						
$SG^{[2]}$	A479 316 SS	A479 316 SS	Monel® 400	Monel® K500	Graphite, Low emission graphite						
SG <sup>[2]</sup>	A479 316 SS	A479 316 SS	Monel® 400	Monel® K500	PTFE						
SG3 <sup>[5]</sup>	Hastelloy® C-276	Hastelloy® C-276	Hastelloy® C-276	Elgiloy®	Graphite, Low emission graphite						
SG3 <sup>[5]</sup>	Hastelloy® C-276	Hastelloy® C-276	Hastelloy® C-276	Elgiloy®	PTFE						

	M51 Metal seat											
Valve	Body	Bonnet	Stem	Ball								
316 SS	A479 316 SS	A479 316 SS	A276 316 SS	A151 316 SS								
SG <sup>[2]</sup>	A479 316 SS	A479 316 SS	Monel® 400	Monel® K500								
SG3 <sup>[5]</sup>	Hastelloy® C-276	Hastelloy® C-276	Hastelloy® C-276	Elgiloy <sup>®</sup>								
CS	A105	A105	A581-303SS	17-4PH								

	M5 Soft seat											
Valve	Body	Bonnet	Stem	Packing	Seat							
CS <sup>[1]</sup>	A108 CS	A108 CS	A276 316SS	PTFE	Delrin <sup>®</sup>							
316 SS	A479 316 SS	A479 316 SS	A276 316 SS	PTFE	Delrin <sup>®</sup>							
Monel®	Monel® R405	Monel® R405	Monel® 400	PTFE	PCTFE <sup>[4]</sup>							
SG <sup>[2]</sup>	A479 316 SS	A479 316 SS	Monel® 400	PTFE	Delrin <sup>®</sup>							
SG3 <sup>[5]</sup>	Hastelloy® C-276	Hastelloy® C-276	Hastelloy® C-276	PTFE	Delrin®							

### NOTES

- 1. CS is zinc-TCP plated to prevent corrosion.
- 2. SG (Sour Gas) meets the requirements of NACE MR0175/ISO 15156 (for chloride conditions ≤ 50 mg/l (ppm)) and NACE MR0103-2005.
- 3. PEEK and PTFE also available.
- 4. PCTFE (Polychlorotrifluoroethylene) is the exact equivalent of Kel-F®.
- 5. SG3 (Sour Gas) meets the requirements of NACE MR0175/ISO 15156 (for chloride conditions > 50 mg/l (ppm)).
- 6. Elgiloy® is a registered trademark of Elgiloy Specialty Metals.

# Pressure vs. Temperature

Pressure and Temperature Ratings

	<b>J</b>	
Valve	Packing	Ratings
M5 Metal seat		
CS	Graphite,	6000 psig at 200°F [414 barg at 93°C]
	Low emission graphite	1500 psig at 850°F [103 barg at 454°C]
316 SS, SG, SG3	Graphite,	6000 psig at 200°F [414 barg at 93°C]
	Low emission graphite	1500 psig at 1000°F [103 barg at 454°C]
CS, 316 SS, Monel®, SG. SG3	PTFE	6000 psig at 200°F [414 barg at 93°C]
,		4000 psig at 500°F [276 barg at 260°C]
M51 Metal seat		
CS, 316 SS, SG, SG3	PTFE	10,000 psig at 200°F [689 barg at 93°C]
		4000 psig at 500°F [276 barg at 260°C]
M5 Soft seat		
CS, SS, Monel®, SG, SG3	PTFE	6000 psig at 200°F [414 barg at 93°C]

### **NOTES**

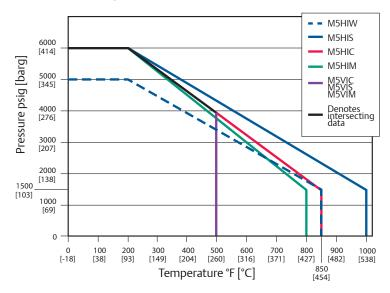
- 1. Temperature Minimum M5 Graphite and PTFE Packing -313°F (-192°C) in 316 SS Integral seat only @ 2,500 psi (172 bar)
- 2. M51 in 316L material maximum pressure rating: 9000 psi at 200°F; 4000 psi at 500°F. PCTFE and PEEK Seats. 316SS Delrin® Seats with PTFE or Graphite packing min -40°F (-40°C). Carbon Steel -20°F (-28°C).

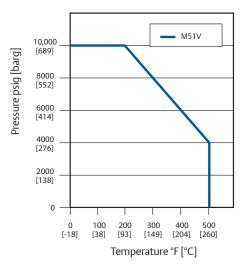


# **Anderson Greenwood Instrumentation Multi-Port Gauge Valves**

# Pressure vs. Temperature

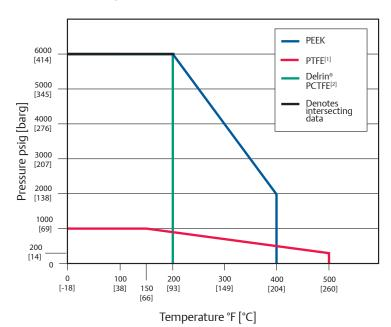
# Pressure vs. Temperature 1 - M5 and M51 Metal seat





M51 in 316L material maximum pressure rating: 9000 psi at 200°F; 4000 psi at 500°F.

# Pressure vs. Temperature - M5 Soft seat



- 1. O-ring packed soft seat valve 400°F [204°C] maximum.
- 2. PCTFE (Polychlorotrifluoroethylene) is the exact equivalent of Kel-F®.
- 3. Temperature Minimum M5 Graphite and PTFE Packing -313°F (-192°C) in 316 SS Body and Integral Seat only @2,500PSI. Delrin® Seat -40°F -(40°C)

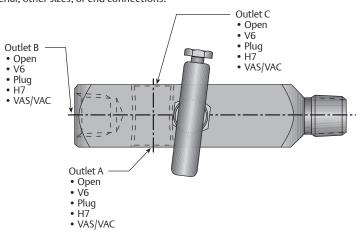
# **Selection Guide - Metal Seat**

M5 Metal Seat Specifications

M5		Н		I		S		-44L	-SG	
BASIC SERIES		PACKING		SEAT	ı	BODY MATERIAL <sup>[1]</sup>		CONNECTIONS		OPTIONS
								OUTLET/INLET <sup>[1]</sup>		
M5	Н	Graphite	I	Integral	c	CS, A105	44	½-inch MNPT x (3) ½-inch FNPT	HD	Hydrostatic testing (100%) (MSS-SP-61)
	R	O-ring			S	316 SS, A479- 316	46	¾-inch MNPT x (3) ½-inch FNPT	LAT	Lockable anti tamper
									BL	Bonnet Lock
								STYLE		
	V	PTFE			M	Monel®	С	Male plain end (CS is zinc coated)	MS	Monel® Stem
								LENGTH		
	Ε	Low emission graphite			W	316L	L	Long body extension (4-inch insulation)	OC00	Gaseous oxygen clean (OC)
					J	Hastelloy®			OC01	Liquid oxygen clean (OC)
									PMI00 PMI01 PMI02	PMI Body Only PMI Body and Bonnet PMI Body, Bonnet and Stem
									SG	SG (Sour Gas) meets the requirements of NACE MR0175/ISO 15156 (for chloride conditions ≤ 50 mg/l (ppm)) and NACE MR0103-2005
									SG3	SG3 (Sour Gas) meets the requirements of NACE MR0175/ISO 15156 (for chloride conditions > 50 mg/l (ppm)). If accessories are added, consult factory for materials.
									SS	All 316 SS construction
									ιτ	Low Temperature to -313°F (-192°C) 316SS material only, Graphite and PTFE packing only @ 2500psi (172 bar) M5 only
									SST	316SS Tag Circular (10 Characters max)

### NOTE

 $1. Call\ factory\ for\ optional\ material,\ other\ sizes,\ or\ end\ connections.$ 



# **Anderson Greenwood Instrumentation Multi-Port Gauge Valves**

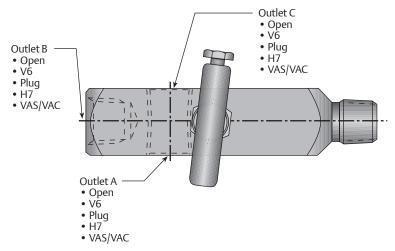
# **Selection Guide - Soft Seat**

M5 Soft Seat Specifications

M5		V		D		S		-44L		-SG
BASIC SERIES		PACKING		SEAT		BODY MATERIAL <sup>[1]</sup>		CONNECTIONS		OPTIONS
								OUTLET/INLET <sup>[2]</sup>		
M5	V	PTFE	V	PTFE	c	CS, A108	44	½-inch MNPT x (3) ½-inch FNPT	HD	Hydrostatic testing (100%) (MSS-SP-61)
	R	FKM O-ring	D	Derlin® (standard)	S	316 SS, A479- 316	46	¾-inch MNPT x (3) ½-inch FNPT	LAT	Lockable anti tamper
								STYLE		
	E	Low emissions Graphite <sup>[3]</sup>	E	PEEK	M	Monel <sup>®</sup>	С	Male plain end (CS is zinc coated coated)	MS	Monel® Stem
								LENGTH		
			К	PCTFE <sup>[1]</sup>	w	316L	L	Long body extension (4-inch insulation)	OC00	Gaseous oxygen clean (OC)
					J-	Hastelloy®			OC01	Liquid oxygen clean (OC)
									PMI00	PMI body only
									SG	SG (Sour Gas) meets the requirements of NACE MR0175/ISO 15156 (for chloride conditions ≤ 50 mg/l (ppm)) and NACE MR0103-2005
									SG3	SG3 (Sour Gas) meets the requirements of NACE MR0175/ISO 15156 (for chloride conditions > 50 mg/l (ppm)). If accessories are added, consult factory for materials.
									SS	All 316 SS construction

### NOTES

- 1. PCTFE (Polychlorotrifluoroethylene) is the exact equivalent of Kel-F ${}^{\otimes}$ .
- 2. Call factory for optional materials, other sizes, or end connections.
- 3. Temperature (min.) M5/M51 316SS PTFE Delrin Seat -40°F (-40°C)



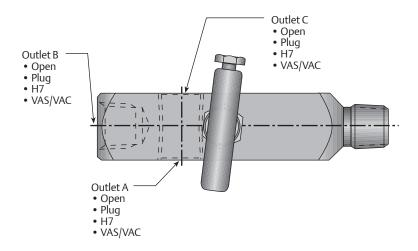
# Selection Guide - Power Industry Applications [1]

M5 ASME B31.1 and B31.3 Specifications meets MSS SP-105

M5HP		S		-44LC		-SG				
BASIC SERIES		BODY MATERIAL		CONNECTIONS	OPTIONS					
М5НР	c	CS, A105	44	½-inch MNPT x (3) ½-inch FNPT	LAT	Lockable anti tamper				
	S	316 SS, A479-316	46	3/4-inch MNPT x (3) 1/2-inch FNPT	MS	Monel® stem				
				STYLE						
			c	Male plain end (CS is zinc coated)	PMI00 PMI01 PMI02	PMI Body PMI Body and Bonnet PMI Body Bonnet and Stem				
				LENGTH						
			L	Long body (4-inch insulation)	SG	SG (Sour Gas) meets the requirements of NACE MR0175/ISO 15156 (for chloride conditions ≤ 50 mg/l (ppm)) and NACE MR0103-2005				
					SST	316SS Tag Circular (10 Characters max)				
					ХР	ASME B31.1				

### NOTE

1. All Power M5HP Gauge Valves come standard with Graphite packing, integral seats, bonnet locks, and are subjected to hydrostatic testing.



# **Anderson Greenwood Instrumentation Multi-Port Gauge Valves**

# **Selection Guide**

M51 10,000 PSI Specifications

	M51	V		I	S		-44LC	-SG	
	BASIC SERIES	PACKING	SE	EAT	BODY MATERIAL <sup>[1]</sup>		CONNECTIONS		OPTIONS
Ī							OUTLET/INLET <sup>[1]</sup>		
	M51	<b>V</b> PTFE	l In	tegral	<b>C</b> Carbon Steel	44	½-inch MNPT x (3) ½-inch FNPT	MS	Monel <sup>®</sup> stem
		Not available in Graphite			<b>S</b> 316 SS, A479-31	6 <b>46</b>	¾-inch MNPT x (3) ⅓-inch FNPT	PMI00	PMI body only
								BL	Bonnet Lock
							STYLE		
					J Hastelloy®	С	Male plain end (CS is zinc coated)	SG	SG (Sour Gas) meets the requirements of NACE MR0175/ISO 15156 (for chloride conditions ≤ 50 mg/l (ppm)) and NACE MR0103-2005
							LENGTH		
						L	Long body extension (4-inch insulation)	SS	All 316 SS construction

# NOTE

1. Call factory for optional materials, other sizes, or end connections.

