# Anderson Greenwood Instrumentation Manifolds - Three Valve Large Orifice

Differential pressure manifolds with two 3/8" (9.5 mm) orifice soft or metal-seated block valves and an integral metal seated equalizer valve for direct or remote mounting at pressures to 6000 psig (414 barg)

### **General Application**

The M45A/T is designed for mounting on differential pressure transmitters with  $2^{1/8}$ " (54 mm) center-to-center connections.

### TECHNICAL DATA


Materials

CS, 316 SS Seats: Metal or soft

Connections: Instrument: Flanged Process: Flanged (M45A) or Threaded (M45T)

**Pressure (max):** 6000 psig (414 barg)

**Temperature range (min/max):** -313°F to 1000°F (-192°C to 538°C)



### Features

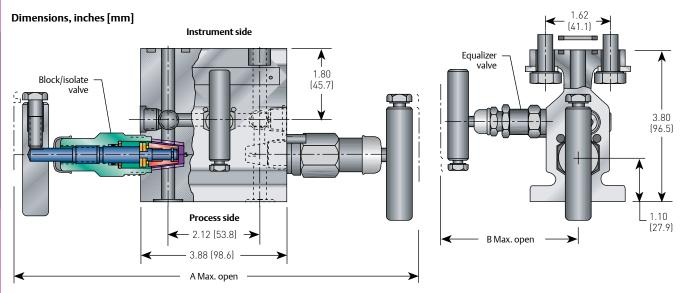
- Cost savings of 20-30% when unitizing the manifolding by eliminating several parts used in conventional methods of 'piping up'.
- Roddable block valve seats simplify maintenance, help to reduce plugging in dirty service, and ensure accuracy.
- Back seat stem design eliminates stem blowout or accidental removal while in operation.
- Fewer leak points reduce the chances of leakage.
- Block Valve seat design enables field replacement without valve removal.
- Rolled stem threads provide a stronger, more durable thread area, increasing valve life.
- Mirror stem finish in the packing area enables smooth operation and extends packing life.
- Constant compression metal-to-metal bonnet-tobody seal below bonnet threads prevents corrosion, eliminates tensile breakage and creates a reliable seal point.
- Easily adjustable stem packing decreases downtime and provides long service life.
- Manifold mounts directly to the pipe stand. AGCO mount supports the transmitter, allows loop installation without the transmitter and easy removal for service or repair.



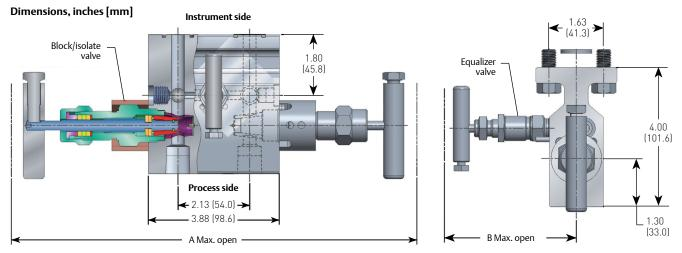


# Anderson Greenwood Instrumentation Manifolds - Three Valve Large Orifice

### M45A Dimensions



# M45T Dimensions



#### Dimensions, inches (mm)

4.05		

### NOTE

1. Bottom static (test) connection available.

### Mounting

For direct or remote mounting, the M45A permits the transmitter's futbol flanges to connect the process signal lines to the manifold directly. The M45T can be remote mounted and provides a 1/2" FNPT inlet connections for pipe, tube, or 1/2" Female Socket Weld.



Static

(test)

Block/

isolate

Instrument

Equalize

Process

Static

(test)

Block/

isolate

# Anderson Greenwood Instrumentation Manifolds - Three Valve Large Orifice

### **Bonnet Assemblies**

The M45A/T features two block valves with roddable soft or metal seats and an integral metal-seated equalizer valve. All stem threads are ENC plated, rolled and lubricated to prevent galling and reduce operating torque. All bonnets are assembled with a bonnet locking pin to prevent accidental removal while in service and a protective dust cap is fitted to contain stem lubricant and prevent the influx of contaminants.

### Soft-seated Bonnet Assemblies

The soft-seated block valve bonnet assemblies have a non-rotating plug. In addition to the adjustable PTFE packing gland, the bonnets are available with a FKM O-ring and PTFE back-up ring.

### **Metal-seated Bonnet Assembly**

The metal-seated block bonnet assembly has a non-rotating plug for long bubble tight shut off. The high-temperature bonnet assembly uses a strengthened stem and bonnet incorporating adjustable graphite back-up pressure rings to ensure a leak-free stem seal and is fitted with a larger size T-bar handle.

### **Standard Materials**

Bonnet									
Valve <sup>[1]</sup>	Body	Block Valve	Equalizer Valve <sup>[2]</sup>	Stem					
CS <sup>[4]</sup>	A105	A108	A108	A581-303					
CS <sup>[4]</sup>	A105	A108	A105	A581-303					
316 SS	A479-316	A479-316	316	A276-316					
316 SS	A479-316	A479-316	316	A276-316					
SG <sup>[5]</sup>	A479-316	A479-316	316	Monel®					
SG3 <sup>[6]</sup>	Hastelloy <sup>®</sup> C276	Hastelloy <sup>®</sup> C276	Hastelloy <sup>®</sup> C276	Hastelloy <sup>®</sup> C276					

### Pressure and Temperature Ratings

		J		
Valve	Packing	Seat	Pressure and temperature ratings	
CS <sup>[4]</sup>	PTFE	Delrin <sup>®[3]</sup>	6000 psig at 200°F (414 barg at 93°C)	
CS <sup>[4]</sup>	Graphite	316 SS	1500 psig at 850°F (103 barg at 454°C)	
316 SS	PTFE	Delrin®	6000 psig at 200°F (414 barg at 93°C)	
316 SS	Graphite	316 SS	1500 psig at 1000°F (103 barg at 538°C)	
SG <sup>[5]</sup> , SG3 <sup>[6]</sup>	PTFE	Delrin <sup>®[3]</sup>	6000 psig at 200°F (414 barg at 93°C)	
HPS(316SS)	Graphite	316 SS	3030 PSIG @ 1000°F ( 209 barg @ 538°C)	

#### **Minimum Temperature**

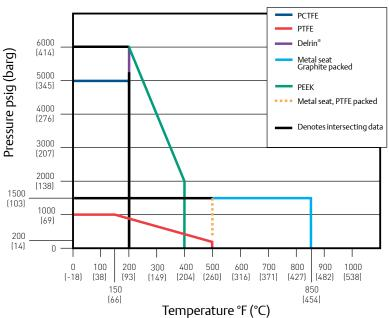
Carbon steel	-20°F (-29°C)
316 SS O-ring seal	-20°F (-29°C)
316 SS, Monel®, Hastelloy®	-70°F (-57°C)
PTFE packed	
Delrin <sup>®</sup> seat	-40°F (-40°C)
316 SS, Monel®, Hastelloy®	-313°F (-192°C)
Graphite packed	

#### NOTES

- 1. Approximate valve weight: 7.1 lb (3.2 kg).
  - 0.375-inch (9.5 mm) diameter orifice.
  - Valve Cv 3.0 maximum.
- 2. Equalizer valve utilizes free-swiveling ball ended stem. Equalizer orifice size 0.187-inch (4.8 mm).
- 3. PCTFE (Polychlorotrifluoroethylene is exact equivalent of Kel-F®), PEEK and PTFE also available.
- 4. CS is zinc TCP plated to resist corrosion.
- 5. SG (Sour Gas) meets the requirements of NACE MR0175/ISO 15156 (for chloride conditions ≤ 50 mg/l [ppm]) and NACE MR0103.
- 6. SG3 (Sour Gas) meets the requirements of NACE MR0175/ISO 15156 (for chloride conditions > 50 mg/l [ppm]).
- 7. 316 SS bolts lower pressure ratings to a maximum of 4500 psi (310 barg). Consult factory for full rating with 316 SS bolts.
- 8. Minimum temperature Carbon steel -20°F (-28°C). 316SS PTFE or graphite packing Delrin -40°F (-40°C). PCTFE, Peek, and PTFE soat, and 316SS Pody and Soat, 313°E (-103°C). @ 2500 pci (473 hor)
- PTFE seat, and 316SS Body and Seat -313°F (-192°C) @ 2500 psi (172 bar).

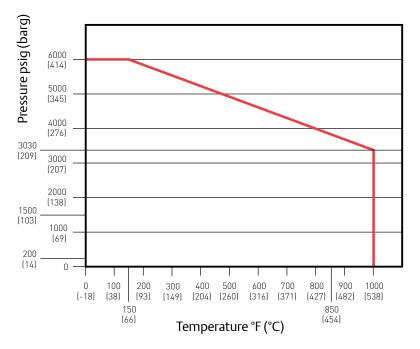


# Anderson Greenwood Instrumentation Manifolds - Three Valve Large Orifice



# Pressure vs. Temperature - M45A/T

# Pressure vs. Temperature - M45(A/T) HPS

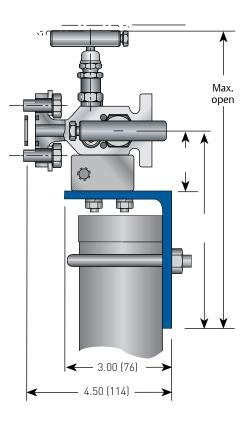


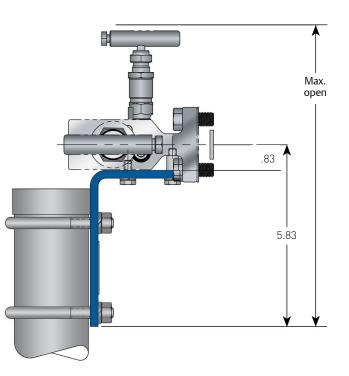


# Anderson Greenwood Instrumentation Manifolds - Three Valve Large Orifice

### **M45 Dimensions**

AGCO Mount with M45A/T manifold dimensions, inches (mm)





### **AGCO Mount Kits**

Manifold style	Model suffix	Material	Description
M45A/T <sup>[1]</sup>	AM	CS <sup>[2]</sup>	Standard kit
M45A/T <sup>[1]</sup>	AMS	316 SS	SS components

### **Features and Benefits**

# NOTES

1. Zinc TCP plated

- Lowers maintenance costs by simply removing four transmitter bolts, disconnecting signal leads and performing needed transmitter maintenance.
- Reduces potential environmental contamination and the possibility of signal-line damage.
- Reduces pipestand corrosion by using the bracket overhang and plastic rain hat to cover the pipestand.
- Optional steam heat block permits tracing the manifold and transmitter from a common connection.
- Shipped ready for assembly and installation; includes optional heat block and purge ports (if specified).
- AGCO Mount system is essentially free if you get credit from the transmitter company for the mounting bracket and futbol connectors.

# Bonnet Lock (BL) (Patented)

- Anderson Greenwood's Bonnet Lock prevents accidental loosening of the bonnet-to-body seal.
- A high-strength, short bonnet pin aligns a hex collar over the bonnet. A standard panel nut (Graphite packed) then locks the collar against the valve.
- Tests indicate the minimum torque required to break the collar loose is greater than the torque required to twist off handle.
- Available on Graphite packed bonnets.

### NOTE

1. Standard on power plant manifolds.



Graphite Packed Bonnet Lock<sup>[1]</sup>



Differential Pressure



# Anderson Greenwood Instrumentation Manifolds - Three Valve Large Orifice

# **Selection Guide**

a)
E L
en
.en
ren
ren
iren
eren
eren
eren
feren
feren
iferen
fferen
ifferen
ifferen
ifferen
Differen
Differen
Differen

M45A			V		D		S		-SG	
BASIC SERIES		BONNET PACKING		SFAL		BODY MATERIAL		OPTIONS		
M45A	3-Valve manifold, flange x flange	н	Graphite	D	Delrin®	c	CS, A576-10L18	AM	AGCO Mount kit for 2-inch pipe stand mounting of manifold (see table page 4)	
M45T	3-Valve manifold, pipe x flange	v	PTFE	E	PEEK	1	Hastelloy®	BL	Bonnet lock device (Graphite only)	
		R	O-ring (FKM) block valve only	к	PCTFE	s	SS, A479-316	HD	Hydrostatic testing (100 percent) (MSS SP-61)	
				S	316 SS	w	SS, A479-316L - maximum pressure 5000 psig (345 barg)	MS	Monel® stem (standard on Monel® and SG valves)	
				v	PTFE			OC00	Cleaned for oxygen service	
								R3V <sup>[1]</sup>	Add for use with Rosemount® model 3051C (SS 18-8 bolts)	
								SSA <sup>[1]</sup>	316 SS flange bolt (grade 18-8) - maximum pressure rating 4500 psi (310 barg)	
								SSB	316 SS flange bolt (B8M Class 2) - will provide full pressure rating	
								SSC <sup>[1]</sup>	316 flange bolt (B8M) - maximum pressure rating 4500 psi (310 barg)	
								SG	(Sour Gas) meets the requirements of NACE MR0175/ISO 15156 (for Chloride conditions ≤ 50 mg/l [ppm]) and NACE MR0103 (SS valves only) (not available for O-ring packed valves)	
								SG3	3 (Sour Gas) meets the requirements of NACE MR0175/ISO 15156 (for Chloride conditions > 50 mg/l [ppm])	
								ТВ	Test ports - bottom of manifold (¼-inch FNPT) (option not available for M4A with -AM)	
								ss	All 316 SS material for non wetted components	
								LT	Low Temperature for 316SS seat and integral seat -313°F (-192°C) @ 2500 psi (1782 bar) for integral seat (I) graphite packing. Must include -SBB option to use	

NOTE

1. 316 SS (-SSC) option bolts lower pressure ratings to a maximum of 4500 psi [310 barg]. Consult factory for full rating with 316 SS bolts.



# Anderson Greenwood Instrumentation Manifolds - Three Valve Large Orifice

# Selection Guide - Power Industry Applications ASME B31.1 and B31.3 Specification Meets MSS SP 105

M45THP BASIC SERIES		ISTHP S			S		-XP		
			SEAT	В	ODY MATERIAL	OPTIONS			
M45AHP	3-Valve manifold, flange x flange	S	316SS Seat and Integral Seat equalizer	S	SS, A479-316	АМ	AGCO Mount kit for 2-inch pipe stand mounting of manifold (see table page 4)		
M45THP	3-Valve manifold, pipe x flange					ХР	Hydrostatic testing (100%)(MSS SP-61). Meets the requirements of ASME B31.1		
	11 5					ХР	Standard for B31.1 includes MS SP 61 Hydro Test and Bonnet Locks		
						R3V	Add for use with Rosemount <sup>®</sup> model 3051C (SS 18-8 bolts)		
						SSB	316 SS flange bolt (B8M Class 2) - will provide full pressure rating only.		
						SG	(Sour Gas) meets the requirements of NACE MR0175/ISO 15156 (for Chloride conditions < 50 mg/l [ppm]) and NACE MR0103 (SS valves only) (not available for O-ring packed valves)		
						SG3	3 (Sour Gas) meets the requirements of NACE MR0175/ISO 15156 (for Chloride conditions > 50 mg/l [ppm])		
						тв	Test ports - bottom of manifold (¼-inch FNPT) (option not available for M4A with -AM)		
						ιτ	Low Temperature for 316SS seat and integral seat -313°F (-192°C) @ 2500 psi (1782 bar) for integral seat (I) graphite packing. Must include -SBB option to use.		

