





## AUTOMATED AXIAL VALVE

#### **NOISE ATTENUATION**


Size	4" ~ 20" (48")
Trim	128/64" to 1200/64"
Pressure	150# ~ 2500# (upto 10000psi)
Temperature	-101°C ~ 345°C (L + Y) & PSL3G, PR2
Connections	RTJ, BW, HUB,
Materials	NACE MR-01-75/ISO 15156

#### **MARKET APPLICAITON**

- Choking / Control condition (Mix-Phase)
- Anti-surge Control
- ESD Isolation (SIL-3)
- Slug Catcher
- Water to refined products High gas-oil multiphase fluids
- Natural gas (with contaminants particle)
- Production
- Water Injection
- Gas Injection and Gas Lift
- Methanol injection

## **AXIAL Valves Features**





### Bi-Direction tight (Class VI) Tight shut-off



Less friction, smaller / standard actuator scotch-yoke avoids fugitive emissions, fast stroking.

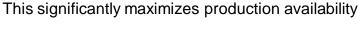
Unique body design with bonnet

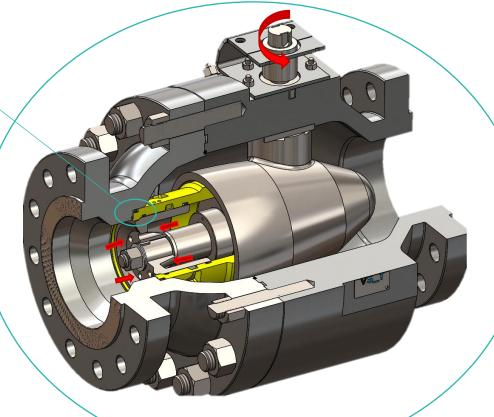
Soft + Metal seal construction. Faster fabrication, Trim remove, In-line maintenance can be possible.

#### **Extra High Capacity**

Automated Axial valves inherent capacity twice than other design. The VS-T design special TRIM feature or reduce valve size. Plant outage and reduce the cost of ownership.

World's best streamline improved process flow Avoids vibration and reduces erosion by a factor 5. Ultra low pressure drop in system.







#### **Noise Attenuation**

Streamline outlet/inlet avoids turbulence and energy conversion. Delta P is taken over trim part only. Dynamic noise is attenuated.



#### **Low-torque & Low energy Consumption**

Ultra low torque / thrust valves moves easily because full pressure balance design to zero back force.



#### **Cavitation proof Hard Core TRIM**

Wear-resistant super fine grain material that will endure difficult service, without loss of sealing integrity.



#### **Design – Compact**

The valve body provided 30% to 60% weight reduction compared to globe / ball valves. In combination with very small actuation.



VS-T axial control design incorporates hydrodynamic energy dissipation to reduce erosion problems while ensuring positive flow control with different Trim selection according process requirement.

Tailor made-design trims.

The high-velocity fluid or Gas streams produced by the flow collide in centre of the hard-core multi-hole TRIM. Since the fluid streams impinge directly with each other, this enables the most erosive energy to be dissipated. This in turn minimizes the risk of erosion damage to downstream parts.

VS-T Axial control designed to provide precise flow control throughout their entire operation life, with a well-proven track record.

#### **RZD-AXIAL CONTROL FEATURES**

- 1. Tungsten carbide core parts. (92 HRC)
- 2. Solid tungsten carbide cage/seat provides excellent wear resistance against sand/slurry erosive conditions.
- Metal + Soft seal Seat to gasket for safe pressure containment.
- 4. Streamline Axial over the plug flow improves flow dynamics recovery factor.
- Self-flushing ,pressure balance ports reduce stem loads and actuator output torque/thrust.
- 6. TSO-Leakage class VI (FCI 70.2) best in class.
- Pressure-balanced seals are advance bi-direction trim arrangement, reducing operating force and enabling great design life.

### **ADDITION FEATURES**

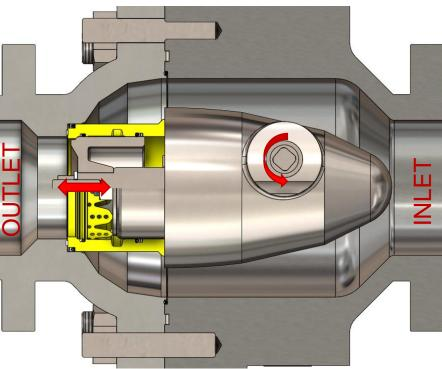








#### VALVE OPEN/CLOSE.



# DIMENSIONS

SIZE

vs\_t

solutions &

technology

ANSI Class 300 (PN50+)

ANSI Class 600 (PN100+)

ANSI Class 1500 (PN250+)

WEIGHT

(KG)

ANSI Class 2500 (PN 420+)

WEIGH

T (KG)

FTF

C TO IN /

OUT (RTJ)

			_	_	_	
Λ	DI	15	n	n	$\boldsymbol{\wedge}$	
Δ	$\mathbf{r}$	_	ı		.,	

#### API10000

71151 51455 555 (1 1155 : )				,to: Class 1500				
	SIZE	FTF C TO IN / OUT (RF)	WEIGHT (KG)	SIZE	FTF C TO IN / OUT (RF)	WEIGHT (KG)	SIZE	FTF C TO IN / OUT (RTJ)
	3	283	75	3	356	71	3	473
	4	305	125	4	432	102	4	549
	6	403	185	6	559	160	6	711
	8	502	325	8	660	353	8	841
	10	568	365	10	787	820	10	1000
	12	648	390	12	838	1150	12	1146
	14	762	560	14	889	1470	14	1276
	16	838	710	16	991	2560	16	1407
	18	914	1120	18	1092	2950		
	20	991	1890	20	1194	3290		

SIZE	FTF C TO IN / OUT(RTJ)	WEIGHT (KG)	SIZE	FTF C TO IN / OUT(RTJ)	WEIGHT (KG)
2-1/16	371	136	2-1/16	520	235
2-9/16	422	163	2-9/16	565	344
3-1/8	437	235	3-1/16	619	458
4-1/16	549	408	4-1/16	670	585
7-1/16	812	750			



## **QUALITY ASSURANCE**





Certificate of Authority to use the Official API Monogram
License Number: 6A-2115

ORIGINAL

The American Petroleum Institute hereby grants to

VS-T VALVES BV Gewenten 47 Roosendaal, Noord-Brabant The Netherlands

the right to use the Official API Monogram® on manufactured products under the conditions in the official publications of the American Petroleum Institute entitled API Spec Q1® and API-6A and in accordance with the provisions of the License Agreement.

In all cases where the Official API Monogram is applied, the API Monogram shall be used in conjunction with this certificate number: **6A-2115** 

The American Petroleum Institute reserves the right to revoke this authorization to use the Official API Monogram for any reason satisfactory to the Board of Directors of the American Petroleum Institute.

The scope of this license includes the following: Gate, Ball, Plug Valves, Check Valves at PSL 1, PSL 2, PSL 3

QMS Exclusions: No Exclusions Identified as Applicable

Effective Date: MAY 8, 2022 Expiration Date: MAY 8, 2025

To verify the authenticity of this license, go to www.api.org/compositelist. .-

Unchal Lidder

Senior Vice President of Global Industry Services



Certificate of Authority to use the Official API Monogram

License Number: 6D-1876 ORIGINAL

The American Petroleum Institute hereby grants to

VS-T VALVES BV Gewenten 47 Roosendaal, Noord-Brabant The Netherlands

the right to use the Official API Monogram® on manufactured products under the conditions in the official publications of the American Petroleum Institute entitled API Spec Q1® and API-6D and in accordance with the provisions of the License Agreement.

In all cases where the Official API Monogram is applied, the API Monogram shall be used in conjunction with this certificate number: 6D-1876

The American Petroleum Institute reserves the right to revoke this authorization to use the Official API Monogram for any reason satisfactory to the Board of Directors of the American Petroleum Institute.

The scope of this license includes the following: Ball Valves

QMS Exclusions: No Exclusions Identified as Applicable

Effective Date: MAY 8, 2022 Expiration Date: MAY 8, 2025

To verify the authenticity of this license, go to www.api.org/compositelist.

Senior Vice President of Global Industry Services

Inchal Lidday